GPN12



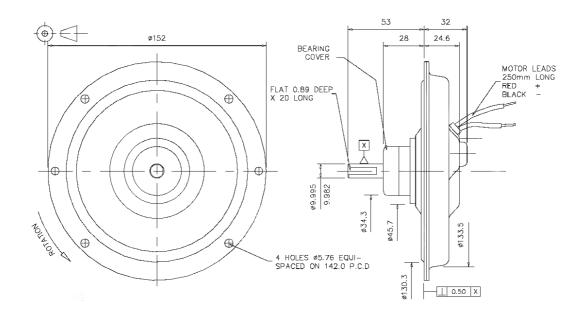
Peak Torque Cont. Torque Cont. Power Speed 640 Ncm 64 Ncm 200 Watts <1 to 6000 rpm

The *GP*N12 is a totally enclosed dc motor in an ultra slim pancake profile. This pancake motor utilizes high power 'rare earth' magnets and can provide, higher performance, yet cost effective servo capability. Using flat armature technology the motor is ideal for general purpose applications.



Motor Constants	Symbol	Unit	Value
Voltage	Ke	V/krpm	10.1
Torque	Kt	Ncm/Amp	9.6
Damping	Kd	Ncm/1000rpm	1.2
Friction	Tf	Ncm	2.0
Terminal Resistance	I	Ohm	1.0

Motor Ratings	Unit	Value
Voltage	Volts	37.5
Current	Amps	7.3
Torque	Ncm	64.0
Speed	RPM	3000
Power	Watts	200



Sample design modifications

Shaft

Round shaft Extra flats Length variants Cut gear Other modifications

Brushes

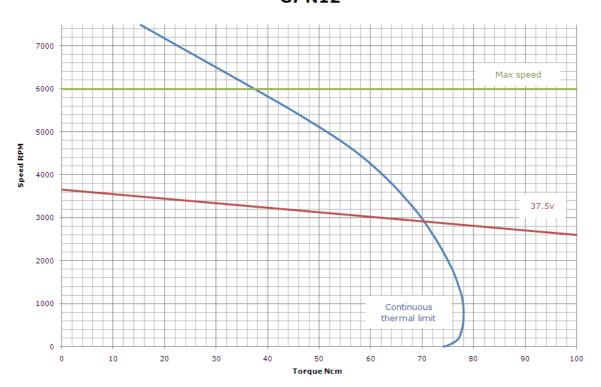
Long life for continuous duty applications
Low resistance brushes for servo applications
High altitude
Vacuum

Extra

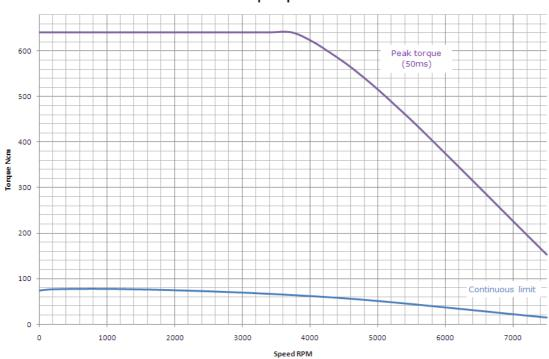
EMC suppression Long leads Connectors Tri-rated cable Use in low ambient temperatures



GPN12



Peak torque speed curve



NOTE: The angle of the Torque/Speed curve remains the same for higher and lower voltages. The speed varies proportionally from zero rpm relative to the voltage supplied. The stated voltage is an example, not a predefined maximum or minimum. Due to ongoing product improvement data in this datasheet maybe subject to change without notice.